

User's Manual



Cross 4/PoE Lite

Cross 4/PoE Lite User's Manual

8 Ports Unmanaged 10/100 Fast Ethernet Switch With 4 PoE Ports

Release 1.0

^{© 2009,} Manufature Corporation. All rights reserved. All brand and product names are trademarks or registered trademarks of their respective companies.

The information in this document is subject to change without notice. Unless the explicit written permission of Manufature Corporation, this document in whole or in part shall not be replicated or modified or amended or transmitted, in any from, or by any means manual, electric, electronic, electromagnetic, mechanical. optical or otherwise for any purpose.

DURATION OF HARDWARE WARRANTY

HARDWARE: In accordance with the provisions described under, Manufature Corporation (hereinafter called "Manufature") warrants its hardware products (hereinafter referred to as "Product") specified herein to be for a period of 2 years from the date of shipment.

Should a Product fail to perform during the effective warranty period as described above, Manufature shall replace the defective Product or part, or delivering a functionally equivalent Product or part in receipt of customer's request, provided that the customer complies with the return material authorization (RMA) procedures and returns all defective Product prior to installation of the replacements to Manufature.

All defective Products must be returned to Manufature with issuance of a Return Material Authorization number (RMA number) assigned to the reseller from whom the end customer originally purchased the Product. The reseller is responsible for ensuring the shipments are insured, with the transportation charges prepaid and the RMA number clearly marked on the outside of the package. Manufature will not accept collect shipments or those returned without an RMA number.

Manufature shall not be responsible for any software, firmware, information or memory data contained in, stored on or integrated with any Product returned to Manufature pursuant to any warranty.

EXCLUSIONS. The warranty as mentioned above does not apply to the following conditions, in Manufature's judgment, it contains (1) customer does not comply with the manual instructions offered by Manufature in installation, operation, repair or maintenance, (2) Product fails due to damage from unusual external or electrical stress, shipment, storage, accident, abuse or misuse, (3) Product is used in an extra hazardous environment or activities, (4) any serial number on the Product has been removed or defaced, (5) this warranty will be of no effect if the repair is via anyone other than Manufature or the approved agents, or (6) In the event of any failures or delays by either party hereto in the performance of all or any part of this agreement due to acts of God, war, riot, insurrection, national emergency, strike, embargo, storm, earthquake, or other natural forces, or by the acts of anyone not a party to this agreement, or by the inability to secure materials or transportation, then the party so affected shall be executed from any further performance for a period of time after the occurrence as may reasonably be necessary to remedy the effects of that occurrence, but in no event more than sixty (60) days. If any of the stated events should occur, Party A shall promptly notify Party B in writing as soon as commercially practicable, but in no event more than twenty (20) business days and provide documentation evidencing such occurrence. In no event shall the maximum liability of Manufature under this warranty exceed the purchase price of the Product covered by this warranty.

DISCLAIMER. EXCEPT AS SPECIFICALLY PROVIDED ABOVE AS REQUIRED "AS IS" AND THE WARRANTIES AND REMEDIES STATED ABOVE ARE EXCLUSIVE AND IN LIEU OF ALL OTHERS, ORAL OR WRITTEN, EXPRESS OR IMPLIED. ANY AND ALL OTHER WARRANTIES, INCLUDING IMPLIED WARRANTIES OF MERCHANTABILITY, FITNESS FOR A PARTICULAR PURPOSE AND NONINFRINGEMENT OR THIRD PARTY RIGHTS ARE EXPRESSLY EXCLUDED.

MANUFATURE SOFTWARE LICENSE AGREEMENT

NOTICE: Please carefully read this Software License Agreement (hereinafter referred to as this "Agreement") before copying or using the accompanying software or installing the hardware unit with pre-enabled software or firmware (each of which is referred to as "Software" in this Agreement). BY COPYING OR USING THE SOFTWARE, YOU ACCEPT ALL OF THE PROVISIONS AND CONDITIONS OF THIS AGREEMENT. THE PROVISIONS EXPRESSED IN THIS AGREEMENT ARE THE ONLY PROVISION UNDER WHICH MANUFATURE WILL PERMIT YOU TO USE THE SOFTWARE. If you do not accept these provisions and conditions, please immediately return the unused software, manual and the related product. Written approval is NOT a prerequisite to the validity or enforceability of this Agreement and no solicitation of any such written approval by or on behalf of Manufature shall be deemed as an inference to the contrary.

LICENSE GRANT. The end user (hereinafter referred to as "Licensee") of the Software is granted a personal, non-sublicensable, nonexclusive, nontransferable license by Manufature Corporation ("Manufature"): (1) To use the Manufature's software ("Software") in object code form solely on a single central processing unit owned or leased by Licensee or otherwise embedded in the equipment offered by Manufature. (2) To copy the Software only for backup purposes in support of authorized use of the Software. (3) To use and copy the documentation related to the Software solely in support of authorized use of the Software by Licensee. The License applies to the Software only except other Manufature's software or hardware products. Without the prior written consent of Manufature, Licensee has no right to receive any source code or design documentation with respect to the Software.

RESTRICTIONS ON USE; RESERVATION OF RIGHTS. The Software and related documentation are protected under copyright laws. Manufature and/or its licensors retain all title and ownership in both the Software and its related documentation, including any revisions made by Manufature. The copyright notice must be reproduced and included with any copy of any portion of the Software or related documentation. Except as expressly authorized above, Licensee shall not copy or transfer the Software or related documentation, in whole or in part. Licensee also shall not modify, translate, decompile, disassemble, use for any competitive analysis, reverse compile or reverse assemble all or any portion of the Software, related documentation or any copy. The Software and related documentation embody Manufature's confidential and proprietary intellectual property. Licensee is not allowed to disclose the Software, or any information about the operation, design, performance or implementation of the Software and related documentation that is confidential to Manufature to any third party. Software and related documentation may be delivered to you subject to export authorization required by governments of Taiwan and other countries. You agree that you will not export or re-export any Software or related documentation without the proper export licenses required by the

governments of affected countries.

LIMITED SOFTWARE WARRANTY. Manufature warrants that any media on which the Software is recorded will be free from defects in materials under normal use for a period of twelve (12) months from date of shipment. If a defect in any such media should occur during the effective warranty period, the media may be returned to Manufature, then Manufature will replace the media. Manufature shall not be responsible for the replacement of media if the failure of the media results from accident, abuse or misapplication of the media.

EXCLUSIONS. The warranty as mentioned above does not apply to the Software, which (1) customer does not comply with the manual instructions offered by Manufature in installation, operation, or maintenance, (2) Product fails due to damage from unusual external or electrical stress, shipment, storage, accident, abuse or misuse, (3) Product is used in an extra hazardous environment or activities, (4) any serial number on the Product has been removed or defaced, or (5) this warranty will be of no effect if the repair is via anyone other than Manufature or the authorized agents. The maximum liability of Manufature under this warranty is confined to the purchase price of the Product covered by this warranty.

DISCLAIMER. EXCEPT AS PROVIDED ABOVE, THE SOFTWARE IS PROVIDED "AS IS " AND MANUFATURE AND ITS LICENSORS MAKE NO WARRANTIES, EXPRESS OR IMPLIED, WITH REPSECT TO THE SOFTWARE AND DOCUMENTAITON. MANUFATURE AND ITS LICENSORS DISCLAIM ALL OTHER WARRANTIES, INCLUSIVE OF WITHOUT LIMITATION, IMPLIED WARRANTIES OR MERCHANTABILITY, FITNESS FOR A PARTICULAR PURPOSE AND NONINFRINGEMENT. FURTHER, MANUFATURE DOES NOT WARRANT, GUARANTEE, OR MAKE ANY REPRESENTATIONS REGARDING THE USE, OR THE RESULTS OF THE USE, OF THE SOFTWARE OR RELATED WRITTEN DOCUMENTAITON IN TERMS OF CORRECTNESS, ACCURACY, RELIABILITY, OR OTHERWISE.

CONSEQUENTIAL DAMAGES. IN NO EVENT SHALL MANUFATURE OR ITS AUTHORIZED RESELLER BE LIABLE TO LICENSEE OR ANY THIRD PARTY FOR (A) ANY MATTER BEYOND ITS REASONABLE CONTROL OR (B) ANY CONSEQUENTIAL, SPECIAL, INDIRECT OR INCIDENTAL DAMAGES ARISING OUT OF THIS LICENSE OR USE OF THE SOFTWARE PROVIDED BY MANUFATURE, EVEN IF MANUFATURE HAS BEEN NOTIFIED OF THE POSSIBILITY OF SUCH DAMAGES IN ADVANCE. IN NO EVENT SHALL THE LIABILITY OF MANUFATURE IN CONNECTION WITH THE SOFTWARE OR THIS AGREEMENT EXCEED THE PRICE PAID TO MANUFATURE FOR THE LICENSE.

TERM AND TERMINATION. The License is effective until terminated; however, all of the restrictions in regard to Manufature's copyright in the Software and related documentation will cease being effective at the date of expiration; Notwithstanding the termination or expiration of the term of this agreement, it is acknowledged and agreed that those obligations relating to use and disclosure of Manufature's confidential information shall survive. Licensee may terminate this License at any time by destroying the software together with all copies thereof. This License will be immediately terminated if Licensee fails to comply with any term and condition of the Agreement. Upon any termination of this License for any reason, Licensee shall discontinue to use the Software and shall destroy or return all copies of the Software and the related documentation.

GENERAL. This License shall be governed by and construed pursuant to the laws of Taiwan. If any portion hereof is held to be invalid or unenforceable, the remaining provisions of this License shall remain in full force and effect. Neither the License nor this Agreement is assignable or transferable by Licensee without Manufature's prior written consent; any attempt to do so shall be void. This License constitutes the entire License between the parties with respect to the use of the Software.

LICENSEE ACKNOWLEDGES THAT LICENSEE HAS READ THIS AGREEMENT, UNDERSTANDS IT, AND AGREES TO BE BOUND BY ITS TERMS AND CONDITIONS. LICENSEE FURTHER AGREES THAT THIS AGREEMENT IS THE ENTIRE AND EXCLUSIVE AGREEMENT BETWEEN MANUFATURE AND LICENSEE.

Table of Contents

Caution	v i
Electronic Emission Notices	
1. Introduction	
1-1. Overview of Cross 4/PoE Lite	2
1-2. Checklist	2
1-3. Features	
1-4. View of	
1-4-1. User Interfaces on the Front Panel	
2. Installation	5
2-1. Starting Cross 4/PoE Lite Up	5
2-1-1. Hardware and Cable Installation	
2-1-2. Cabling Requirements	<i>.</i>
2-1-2-1. Cabling Requirements for TP Ports	
3. Specifications	
Appendix A	8
Technical Specifications	8

Revision History

Release	Date	Revision
1.0	2009/08/27	A1

Caution

Circuit devices are sensitive to static electricity, which can damage their delicate electronics. Dry weather conditions or walking across a carpeted floor may cause you to acquire a static electrical charge.

To protect your device, always:

- Touch the metal chassis of your device to ground the static electrical charge before you pick up the circuit device.
- Pick up the device by holding it on the left and right edges only.

Electronic Emission Notices

Federal Communications Commission (FCC) Statement

This equipment has been tested and found to comply with the limits for a class A computing device pursuant to Subpart J of part 15 of FCC Rules, which are designed to provide reasonable protection against such interference when operated in a commercial environment.

European Community (CE) Electromagnetic Compatibility Directive

This equipment has been tested and found to comply with the protection requirements of European Emission Standard **EN55022/EN61000-3** and the Generic European Immunity Standard EN55024.

EMC:

EN55022(2003)/CISPR-2(2002) class A

IEC61000-4-2 (2001) 4K V CD, 8KV, AD

IEC61000-4-3(2002) 3V/m

IEC61000-4-4(2001) 1KV – (power line), 0.5KV – (signal line)

About this user's manual

In this user's manual, it will not only tell you how to install and connect your network system but show you all the functions and specifications.

Overview of this user's manual

- Chapter 1 "Introduction"
- Chapter 2 "Installation"
- Appendix A

1. Introduction

1-1. Overview of Cross 4/PoE Lite

The Fast switch, an 8 port desktop Fast switch, meets the demand of bandwidth. This desktop switch seamlessly integrates with the rest of the network through its auto-negotiating and non-blocking design. To break through the bottlenecks at the core of network, the switch provides up to 1.6Gbps aggregate bandwidth and seamless migration and the most cost effective method for bringing high-speed networking to the desktop.

PoE allows power to be supplied to end devices, such as Wireless Access Points or VoIP Phones, directly through the existing LAN cables. By supplying the power endpoint, you can centralize power distribution and backup without the need to increase infrastructure. The PSE switch complies with IEEE 802.3af, its advanced auto-sensing algorithm enables providing power devices (PD) discovery, classification, current limit, and other necessary functions. It also supports high safety with short circuit protection and power-out auto-detection to PD.

1-2. Checklist

Before you start installing the switch, verify that the package contains the following:

- The 8-Port Fast Switch with 4 PoE
- AC Power Cord
- This User's Manual

Please notify your sales representative immediately if any of the aforementioned items is missing or damaged.




Fig. 1 the 8-Port Fast Switch with 4 PoE

1-3. Features

Key Features in the Device

- Conforms to IEEE 802.3 10Base-T,IEEE 802.3u 100Base-TX and IEEE 802.3x flow control standards
- Supports 10/100Mbps auto-detect half/full duplex
- Supports TP interface MDI/MDI-X auto crossover
- Supports 802.3x flow control pause packet for full duplex
- Supports IEEE 802.3af compliant
- LEDs to indicate: Link/Act, Speed, Power Status and PoE activity
- Alarm contact function
- Desktop for easy installation
- RoHS Compliance
- 4 PoE ports
- Auto detect powered device and consumption levels
- Smart feature for PD on/off, PD detection, power level, PD status and power feeding priority(X)
- Automatic Fault Detection(Over/Under Voltage & Current)
- Thermal shutdown protection(Tj>150C)
- Fanless

1-4. View of



Fig. 1-1 Full View of Cross 4/PoE Lite

1-4-1. User Interfaces on the Front Panel

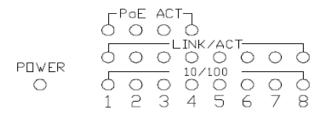


Fig. 1-2 LED of Cross 4/PoE Lite

LED Description

There are diagnostic LEDs located on the Front panel of Cross 4/PoE Lite. These LED indicators provide administrators with real-time system status. The following table gives descriptions of the function of each LED indicator.

LED	Color	Function
Dower	l _	Lit when power is on
Power Green	Off when no power	
PoE ACT (Port 1 to 4)		Lit when PoE feeding power is active Off when PoE no working
Link/ACT	Green	Lit when link up Blinks when transmitting or receiving data Off when link down
10/100Mbps	Green	Lit when 100Mbps is active Off when 10Mbps is active

2. Installation

2-1. Starting Cross 4/PoE Lite Up

This section will give users a quick start:

- 1. Take your Cross 4/PoE Lite out of the package box.
- 2. Power on the Cross 4/PoE Lite. Refer to the **Wiring the Power Inputs** section for wiring instructions. After the Cross 4/PoE Lite is powered on, the power LED on the Cross 4/PoE Lite will light up. Refer to the **LED Indicators** section for descriptions of the function of each LED indicators.
- 3. Connect one side of an Ethernet cable into the Cross 4/PoE Lite's TP port, while the other side is connected to the attached device. The LED will light up when the cable is correctly connected. Refer to the LED Indicators section for descriptions of the function of each LED indicator.
- After all necessary connections are established, and the corresponding LED indicators all light up and indicate that each status is normal, the installation is now finished.

2-1-1. Hardware and Cable Installation

At the beginning, please do first:

With the plug and play design, the Fast switch is easy in installation and use. Network and port status can be easily monitored and done trouble-shooting via diagnostic LEDs. Wiring auto crossover on all ports of the switch also allows the connection to server or PC to free from cabling problems.

- In the switch, TP port supports MDI/MDI-X auto-crossover, so both types of cable, straight-through (Cable pin-outs for RJ-45 jack 1, 2, 3, 6 to 1, 2, 3, 6 in 10/100M TP) and crossed-over (Cable pin-outs for RJ-45 jack 1, 2, 3, 6 to 3, 6, 1, 2) can be used. It means you do not have to tell from them, just plug it.
- 2. Use Cat. 5 grade RJ-45 TP cable to connect to a TP port of the switch and the other end is connected to a network-aware device such as a workstation or a server.
- Repeat the above steps, as needed, for each RJ-45 port to be connected to a Fast 10/100 TP device.
- 4. For Fast Ethernet TP network connection
- 5. The grade of the cable must be Cat. 5 or Cat. 5e with a maximum length of 100 meters.
- 6. Insert the power cord. The embedded internal power unit using different AC power cord is available for different areas.

PSE TP Switch with Powered Device (PD)

- 1. Connect the PSE switch to an AC power source.
- Install the TP media cable to the IEEE 802.3af PD for port 1 to 4. (See Fig. 2)

Note: It can work as a pure switch that connects to non-PoE devices.

- 1. Install the media cable for network connection.
- 2. Port 5 to 8 are pure TP ports for non-PoE devices.

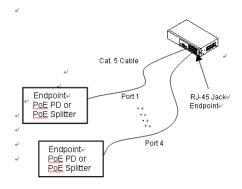


Fig. 2 PSE to PD or PoE Splitter

2-1-2. Cabling Requirements

To ensure a successful installation and keep the network performance good, please take a care on the cabling requirement. Cables with worse specification will render the LAN to work poorly.

2-1-2-1. Cabling Requirements for TP Ports

- For Fast Ethernet TP network connection
 - The grade of the cable must be Cat. 5 or Cat. 5e with a maximum length of 100 meters.
 - This device supports MDI/MDI-X auto-crossover, so both types of cable, straight-through and cross-over can be used.

Straight-through cable: pin-outs for RJ-45 connector 1,2,3,6 to 1,2,3,6

Cross-over cable: pin-outs for RJ-45 connector 1,2,3,6 to 3,6,1,2

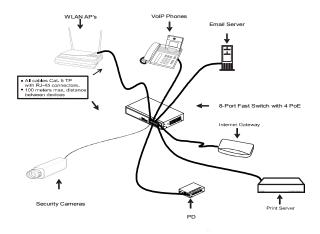


Fig. 3 Network Connection

3. Specifications

Standards : IEEE802.3/802.3u/802.3x , IEEE802.3af Power over

Ethernet

Transmission: 10/100Mbps supports full or half duplex

Data Transfer Rate: PPS (packets per second)

Speed	Forwarding Rate
100Mbps	148,800 PPS
10Mbps	14,880 PPS

MAC Address and Self-learning: up to 1K

Buffer Memory: 96Kbyte on chip frame buffer

Flow Control: IEEE802.3x compliant for full-duplex Backpressure flow control

for half-duplex

Switching Method: Store & forward

Network Interface: 8 10/100Mbps RJ-45 ports

UTP Cable:

10BASE-T: UTP Cat. 3, 4, 5 or up 100BASE-TX: UTP Cat. 5 or up

PSE Power Feeding Supports: (Port 1 to 4) "Endpoint" via TP pin 1, 2, 3, 6

Diagnostic LEDs:

System LED --Power

PoE LED –PoE Act (Port 1 to 4)
Per Port LED--Link/Act, 10/100Mbps

Power Requirement: AC Line

Voltage : 100-240V Frequency : 50-60Hz

Consumption : Max. 4W (in case no PD device

connected) or Max. 65W (with 4 x 15.4W PoE devices connected)

Operation Temperature : 0 #to 40 €C

Operation Humidity: 10% to 90%

Storage Temperature : 0 #to 55 €C

Humidity: 5% to 95%

Dimensions: 44(H) **②220(W) ③130.5(D)** mm

Complies with FCC Part 15 Class A, CE Mark Approval

Appendix A Technical Specifications

Feature	Detailed Description
Standards	IEEE802.3/802.3u/802.3x IEEE802.3af Power over Ethernet
Transmission	10/100Mbps supports full or half duplex
Data Transfer Rate	100Mbps/10Mbps 148800PPS/14880PPS
MAC Address and Self-learning	Up to 1K
Buffer Memory	96Kbyte on chip frame buffer
Flow Control	IEEE802.3x compliant for full-duplex Backpressure flow control for half-duplex
Switching Method	Store & forward
Input voltage	AC 90-240V
Frequency	50-60Hz
Power consumption	65W
Operating Temperature	0° to 40°C
Humidity	5% to 95%(non-condensing)
Dimensions	66(W)x148(H)x98(D)mm
Weight	1kg
Installation	Din Rail, Wall mount, Desktop
Safety	Comply with FCC Part 15
	Class A & CE Mark Approval
Warranty	2 Years